TSF-8

Bucket	Float	Disc	Bellows	
Bimetal	Wafer	By-pass	Stainless steel	
Connector	Side to side	Down to Up	Up to Down	

■Features

- The TSF-8 can discharge condensate effectively without retention due to reliable operation by difference in specific gravity between steam and condensate.
- Since the main parts are attached on the cover and it is possible to dismount the cover with the body connected to the piping, inspection and parts replacement can be conducted easily.
- Excellent corrosion resistance and durability because the main parts are all made of stainless steel.
- A strainer is incorporated to protect the internal parts from foreign substances and improve durability.



■Specifications

•				
Model		TSF-8		
Nominal size		15A, 20A, 25A		
Application		Steam condensate		
Working pressure (Max. working differential pressure)		TSF-8-5 : 0.01-0.5 MPa (0.5 MPa) TSF-8-10: 0.01-1.0 MPa (1.0 MPa) TSF-8-21: 0.01-2.1 MPa (2.1 MPa)		
Max. temperature		220°C		
	Body	Ductile cast iron		
Material	Float	Stainless steel		
	Valve, valve seat	Stainless steel		
Connection		JIS Rc screwed		

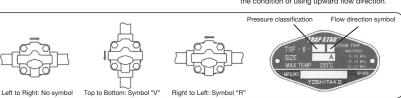
■Caution for Installation

<Flow direction>

- The standard flow direction of TSF-8 is left to right.
 However, flow direction from right to left and top to bottom is also available. Please inform us of the flow direction you prefer when placing and order.
- \cdot In case from right side to left side, "R" is mentioned at the end of type key.
- · Please do not disassemble the product at site.

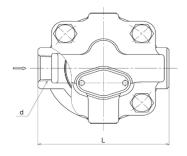
Flow direction	Symbol		
Left to Right (Pre-set)	Blank		
Top to Bottom	V		
Right to Left	R		

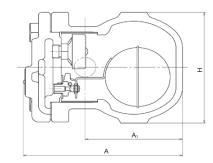
* Available Bottom and Top. Please apply that shorten the vertical piping before the trap to open and discharge easily of trap in the condition of using upward flow direction.



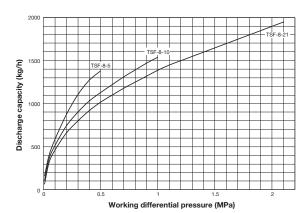
■Dimensions (mm) and Weights (kg)

Nominal size	d	L	Α	A1	Н	Weight
15A	Rc 1/2	121	147	90	113	3.7
20A	Rc 3/4	121	147	90	113	3.7
25A	Rc 1	145	147	90	113	4.1





■Maximum Continuous Discharge Capacity Chart



The discharge capacity shown on the above chart is the maximum value. In designing a system, select a steam trap with a sufficient safety factor (more than two times the regular level).