# **TSF-12**





#### ■Features

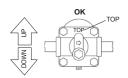
- 1. Reliable performance and large discharge capacity ensured by lever float system.
- All main parts such as valves, seats, air vents and floats are made of stainless steel that offer excellent corrosion resistance and durability.
- By adopting the high-pressure air vent, to exhaust the air in the steam piping system quickly, significantly shorten the equipment start-up time.



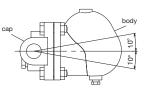
#### ■Specifications

Model		TSF-12				
Nominal size		40A , 50A				
Application		Steam condensate				
Working pressure (Max. working differential pressure)		TSF-12-1: 0.01-0.1 MPa (0.1 MPa) TSF-12-2: 0.01-0.2 MPa (0.2 MPa) TSF-12-5: 0.01-0.5 MPa (0.5 MPa)	TSF-12-9: 0.01-0.9 MPa (0.9 MPa) TSF-12-12: 0.01-1.2 MPa (1.2 MPa) TSF-12-17: 0.01-1.7 MPa (1.7 MPa)			
Maximum temperature		230°C				
	Body	Ductile cast iron				
Material	Float	Stainless steel				
	Valve, Valve seat	Stainless steel				
Connection		JIS Rc screwed NPT screwed				

#### **■**Caution for Installation





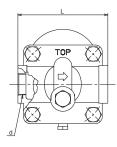


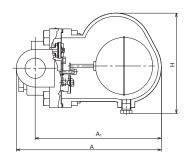
To install the product, confirm if the direction of fluid flow matches with inlet and outlet sides of the product and install the product correctly.

- \* Setting the product in wrong directions prevents it from functioning properly.
- Check installation posture. Do not tilt the product during use.
- \* Wrong posture hampers proper operation.
- \* Make sure that slope of the products is within ±10°. Support the cover if necessary.

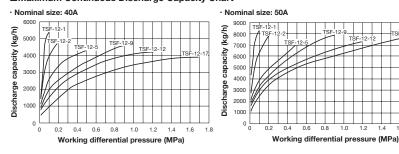
### ■Dimensions (mm) and Weights (kg)

Nominal size	d	L	Α	A <sub>1</sub>	Н	Weight
40A	Rc 1-1/2	200	308	266	228	21.7
50A	Rc 2	200	361	319	285	24.6





## ■Maximum Continuous Discharge Capacity Chart



The discharge capacity shown in the charts on the above is the maximum value. In designing a system, select a steam trap with a sufficient safety factor (more than two times the regular level).