GD-24



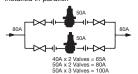
■Features

- Direct acting and hanging type, no sliding parts. Free of performance deterioration caused by wear of sliding parts and great durability.
- Wetted parts are made of corrosion-resistant material to prevent rusty water.
- Highly wear-resistance and durability of stainless steel made valve seat.
- 4. Closed structure keeps fluid inside even if the diaphragm is damaged or broken.
- 5. Horizontal or vertical piping is possible.



GD-24

· If a large capacity is required, valves can be installed in parallel.



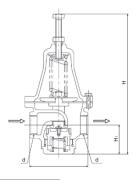
■Specifications

1	Model	GD-24		
Application		Cold and hot water, Flushing water		
Inlet pressure		0.2-1.6 MPa		
Reduced pressure		0.05-0.55 MPa		
Minimum differential pressure		0.05 MPa		
Maximum pressure reduction ratio		10:1		
Application temperature		5-80°C *		
Material	Body	Cast bronze		
	Valve	Bronze		
	Valve disc	Urethane rubber		
	Valve seat	Stainless steel		
	Diaphragm	NBR		
	Cap	Bronze		
	Plug	Stainless steel		
Connection		JIS Rc screwed		

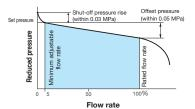
^{*} Do not use the valve continuously at a temperature of 70°C or above.

■Dimensions (mm) and Weights (kg)

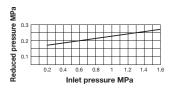
Nominal size	d	L	Н	H ₁	Weight		
15A	Rc 1/2	80	193	42	1.8		
20A	Rc 3/4	90	210	45	2.4		
25A	Rc 1	100	230	50	3.3		
31A	Rc 1-1/4	120	265	60	4.7		
40A	Rc 1-1/2	150	315	62	8.2		
50A	Rc 2	185	365	73	14.3		



Flow Characteristic Chart



Pressure Characteristic Chart



This chart shows variation in reduced pressure when the inlet pressure of 0.6 MPa is changed between 0.2 MPa and 1.6 MPa while the reduced pressure is set at 0.2 MPa.

■GD-24 Nominal Sizes Selection Chart (For Water)

